

Health & Social Care Information Centre

Monthly Patient Reported Outcome Measures (PROMs) in England

A guide to PROMs methodology

Change Log				
Version	Issued	Change details		
1	8 April 2010	Initial version published with the first pre-operative publication.		
2	16 September 2010	Updated with additional content to coincide with the first publication of post-operative data.		
3	17 August 2011	Updated with additional content to coincide with the first annual refresh publication of post-operative data.		
4	14 February 2013	Updated specification of eligible varicose vein operation codes; removed section on experimental statistics; updated description of imputation in oxford hip and knee scores; some format/layout changes and some minor text amendments.		
5	18 March 2013	Reformatted with new corporate identity.		
6	27 May 2014	Updated Responsible Statistician and Contact Centre details.		
7	14 July 2014	Updated references to NHS organisations to align with new structure.		
8	11 November 2014	Updated contact centre details, removed references to NJR.		
9	02 February 2015	Removed the word 'Provisional' from document title to avoid confusion over scope.		
10	06 November 2015	Added section on casemix adjustment. Minor changes to other wording and some updated web links.		

Acknowledgements

Statistical models were initially developed by contractors (CHKS Ltd in conjunction with Northgate Information Solutions Ltd) on behalf of the Department of Health. Models are periodically revised, with the current iteration being developed by NHS England. Further information regarding the methodology can be found at; [https://www.england.nhs.uk/statistics/statistical-work-areas/proms/]

https://www.england.nhs.uk/statistics/statistical-work-areas/proms/j

Any and all copyrights in the EQ-5D questions, their order, layout and images vest in the <u>EuroQol Group</u> [http://www.euroqol.org]. The EuroQol Group reserves all rights. © 1992 EuroQol Group. EQ-5D[™] is a trademark of the EuroQol Group.

Any and all copyrights in the Oxford Hip Score and Oxford Knee Score questions, their order and layout vest in <u>Isis Innovation Limited</u> [http://isis-innovation.com/health-outcomes/patient-reported-outcome-measures/]. Isis Innovation Limited reserves all rights. © 1996 Isis Innovation.

Except where expressly stated to the contrary, the Department of Health PROMs questionnaires are protected by Crown copyright. © Crown copyright 2008.

For more details of the terms and conditions of use of the Department of Health PROMs questionnaires, see the Department of Health <u>web archive</u>. [http://webarchive.nationalarchives.gov.uk/20130107105354/http://www.dh.gov.uk/en/Public ationsandstatistics/Publications/PublicationsPolicyAndGuidance/DH_091815].

Contents

Acknowledgements	3
Executive summary	5
Introduction	6
Background	
Uses of PROMs	
Availability of the data	9
Patient Outcomes in Surgery Audit	9
Scoring methodology	10
EQ-5D [™]	10
Aberdeen Varicose Vein Questionnaire (AVVQ)	
Oxford Hip Scores (OHS) and Oxford Knee Scores (OKS)	
Additional post-operative questions	
Matching mathedalagy	10
Matching methodology	
Cumulative submissions of data	
Matching the pre-operative questionnaires (Q1) to HES	
Matching the post-operative questionnaire (Q2) to HES/Q1	17
Casemix adjustment	18
Introduction	
Eligibility for Casemix Adjustment	
Calculations	
Data quality considerations	21
Coverage	
Missing values	
Demographics.	
Time differences	
Feedback	24
Annex 1: Eligible operation codes included in the PROMs programm	0 25
Annex 1. Engible operation codes included in the Prooms programm	CZJ
Annex 2: EQ-5D values (weights)	34
Annex 3: List of condition-specific questions	35
List of Oxford Hip Score (OHS) questions	
List of Oxford Knee Score (OKS) questions	
List of Aberdeen Varicose Vein Questionnaire (AVVQ) questions	
Annex 4: Aberdeen Varicose Vein scores	
Department of Health NHS Choices	
PROMs analysis (London School of Hygiene and Tropical Medicine / Royal College of Surgeo	
England)	
Eu-5D [™] (EuroQol Group)	
Oxford Hip Score and Oxford Knee Score.	
Aberdeen Varicose Vein Questionnaire	

Executive summary

Patient Reported Outcome Measures (PROMs) have been collected nationally since April 2009. Analysis of pre-operative data was released for the first time as an Experimental Statistic in April 2010, with subsequent monthly updates. In September 2010 analysis of post-operative data was released for the first time, again as Experimental Statistics. From the August 2011 publication, PROMs data was split by financial year to enable comparison. PROMs continue to be updated monthly and customers of the HES interrogation and extract services will continue to have access to the latest data. However, from August 2011 the files produced as part of the publication (including participation rates, provider and commissioner tables, the score comparison spread sheet, and associated CSV files) have been released on a quarterly basis. The PROMs programme covers four common elective surgical procedures: groin hernia operations, hip replacements, knee replacements and varicose vein operations.

The purpose of this document is to provide an accompaniment to the wider PROMs publication and data release, to explain the data items, the different outcome scoring methodologies and the linkage methodology used to match PROMs data to Hospital Episodes Statistics (HES) data.

The target audience of this document are those working in the Department of Health and the NHS, as well as researchers working to benefit the NHS and patient care. It will be of benefit to customers of the data who request PROMs extracts.

Introduction

Background

Patient Reported Outcome Measures (PROMs) are a means of collecting information on the effectiveness of care delivered to NHS patients as perceived by the patients themselves. The collection of this data will add to the set of information available on the care delivered to NHS-funded patients and will complement, and be used in conjunction with, existing information on the quality of services.

Since 1 April 2009, providers of four key elective interventions have been required to collect and report PROMs, under the terms of the Standard NHS Contract for Acute Services.

In practice, this means that all providers of NHS-funded unilateral hip and knee replacements, groin hernia and varicose vein surgeries are expected to invite patients undergoing one of these procedures to complete a pre-operative PROMs questionnaire in accordance with the relevant guidance¹. Post-operative questionnaires are then sent to patients following their operation after a specified time period.

The PROMs programme is limited to England only. A small number of patients from Scotland and Wales, however, will be included in the responsible Provider and Clinical Commissioning Group (CCG) views of the data due to being treated at English providers. PROMs is a Department of Health (DH) led programme supported by a number of key partner organisations, including The Health and Social Care Information Centre (HSCIC).

The Government White Paper, 'Equity and excellence: Liberating the NHS', envisaged an increase in the scope and coverage of PROMs in future, starting from April 2011:

'Information generated by patients themselves will be critical to this process, and will include much wider use of effective tools like Patient Reported Outcome Measures (PROMs), patient experience data, and real-time feedback. At present, PROMs, other outcome measures, patient experience surveys and national clinical audit are not used widely enough. We will expand their validity, collection and use. The Department will extend national clinical audit to support clinicians across a much wider range of treatments and conditions, and it will extend PROMs across the NHS wherever practicable.'²

¹ See 'Guidance on the routine collection of Patient Reported Outcome Measures (PROMs)' on the <u>Department of Health</u> <u>website</u> [http://www.dh.gov.uk/en/Publicationsandstatistics/Publications/PublicationsPolicyAndGuidance/DH_092647]. ² Please see: para 2.7, <u>'Equity and excellence – Liberating the NHS'</u>

[[]http://www.dh.gov.uk/en/Publicationsandstatistics/Publications/PublicationsPolicyAndGuidance/DH_117353].

An overview of the PROMs dataset

PROMs comprise a pair of questionnaires completed by the patient, one before and one after surgery (at least three months after for groin hernia and varicose vein operations, or at least six months after for hip and knee replacements). Patients' self-reported health status (sometimes referred to as health-related quality of life) is assessed through a mixture of generic and condition-specific questions.

For each patient, the PROMs dataset includes the following:

- Patient-identifiable information, which is used for linkage purposes and not made available for wider analysis.
- A condition-specific measure of self-reported health status.
- Generic measures of self-reported health status.
- Additional questions about the patient's own health, including whether they have preexisting conditions such as arthritis or diabetes.

A list of all of the items in the PROMs dataset is included in the PROMs Data Dictionary [http://www.hscic.gov.uk/media/1361/HES-Hospital-Episode-Statistics-PROMS-Data-Dictionary/pdf/Proms_Data_Dictionary.pdf].

Analysis of the differences between the pre-operative and the post-operative PROMs data can be used to determine the outcome of the operation as perceived by the patient in terms of its impact on their self-reported symptoms and functional status.

To add to the value of the PROMs questionnaire data, it is linked routinely with Hospital Episode Statistics (HES) episode-level information.

An overview of the PROMs collection process

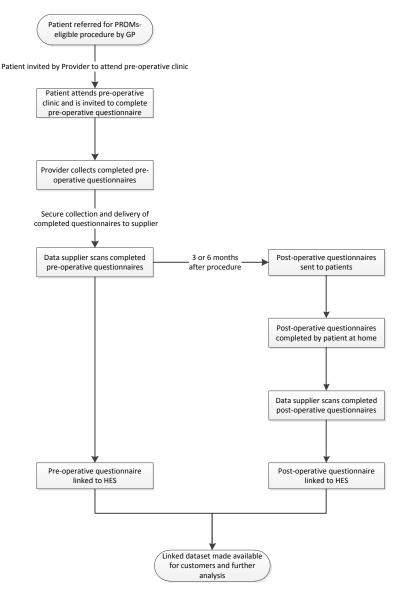
Before a patient undergoes one of the four PROMs procedures, the provider should offer the patient a PROMs questionnaire for completion. The guidance states that this should happen in the interval between the patient being passed fit for surgery and the treatment taking place, however, there is local discretion as to when precisely it is administered before the procedure. Completion of the pre-operative PROMs questionnaire is voluntary for the patient and their consent to participate must be granted for the data to be processed and used.

The completed pre-operative PROMs questionnaires are transferred securely to the contractors responsible for collating all of the information, where the forms are scanned electronically and traced to obtain the patient's NHS number. In a separate database the pre-operative PROMs questionnaires are linked securely to the HES database.

After three or six months, depending on procedure, the contractor posts out the follow-up post-operative questionnaire to the patient's home. Once the form has been completed by the patient and returned, it is electronically scanned and linked with the pre-operative data along with HES, if applicable. All post-operative questionnaires are linked to their pre-operative questionnaire through the PROMs serial number, which is the same for both questionnaires.

After the consent period has expired, the personal data is securely removed from the PROMs database and the data is pseudonymised.

Figure 1: Flowchart of the PROMs collection and linkage process.



Uses of PROMs

There are several potential uses for PROMs data, including:

- Assessing the relative clinical quality of providers of elective procedures; for clinicians, managers and commissioners benchmarking their own performance, for regulators, for clinical audit and for patients and GPs exercising choice.
- Researching what works: effectiveness and cost-effectiveness of different technical approaches to care can be evaluated using PROMs in association with other measures that assess what would have happened to patients in the absence of treatment or with alternative treatment.
- Assessing the relative health status before operations: PROMs data will provide a measure of patients' self-reported health status before they undergo operations. Exploring variations in this data along with other indicators for surgery, such as the

patients' social situations, other medical conditions and risk of deterioration and / or complication, could establish benchmarks.

• Supporting the reduction of health inequalities.

There is a choice when analysing PROMs data of whether to examine all PROMs records or just those that have linked to HES. The advantage of examining all PROMs records is that records are not removed, so the dataset is larger with increased coverage. The advantage of examining only those records that link to HES is that the linked dataset offers a richer set of information, including the possibility to analyse the data by fields such as ethnicity, detailed procedure and diagnosis information, and other outcome data.

Therefore, for analysis of PROMs that does not require any of the additional information that HES offers, it is recommended that all PROMs records are used; while for analysis that does require additional linked information from HES only the linked records can be used. The related PROMs publications follow this convention, and so use linked and unlinked PROMs data.

Availability of the data

PROMs data will be refreshed on a monthly basis and will be made available in following ways:

- Publicly available aggregated data: a high-level summary of the PROMs data plus a selection of data tables will be made available for download from the HSCIC website. Some of the tables will be aggregated to provider and CCG level, enabling comparative analysis.
- Publicly available record level data: Anonymised record level data freely available to download from the HSCIC website to allow bespoke analysis on PROMs scores.
- Provider level extracts. Identifiable data available to the individual provider involved in the patient's care. Data are only available where the patient has consented to this.
- Extract service: customers can request bespoke cuts of data at row level, including the choice of which data items are selected via the extract service. An administrative fee will be charged for the production of the bespoke request based on time and complexity of the request.

Patient Outcomes in Surgery Audit

During the period April to September 2009, a significant number of providers were submitting PROMs data to the Patient Outcomes in Surgery (POIS) Audit rather than the DH PROMs programme. The PROMs data submitted to the POIS Audit was initially excluded from the reported national dataset reported. As a result, a number of providers' PROMs coverage appeared lower than it actually was in practice. Consequently, POIS data was integrated into the national PROMs dataset from January 2011 onwards, which resulted in increased participation rates.

Scoring methodology

The PROMs programme utilises a number of tested and well-established methodologies to enable patients to rate their health status.

All patients, irrespective of their condition, are asked to complete a common set of questions about their health status. This includes sections about the patient's circumstances, preexisting conditions and the EQ-5D[™] health questionnaire consisting of a five-dimensional descriptive system and a visual analogue scale (EQ-VAS) developed by the EuroQol Group.

Post-operative questionnaires also contain additional questions about the surgery, such as how the patient perceives the results of the operation and whether there were any post-operative complications, such as bleeding or wound problems.

Patients undergoing varicose vein treatment or hip and knee replacement surgery are also asked to complete a condition-specific section.

EQ-5D[™]

 $EQ-5D^{TM}$ is a standardised measure of health status developed by the EuroQol Group in order to provide a simple, generic measure of health for clinical and economic appraisal. Applicable to a wide range of health conditions and treatments, it provides a simple descriptive profile and a single index value for health status that can be used in the clinical and economic evaluation of healthcare as well as in population health surveys.

EQ-5DTM consists of two distinct sections, the EQ-5DTM descriptive system and the EQ-5DTM visual analogue scale (EQ-VAS).

The EQ-5D[™] descriptive system comprises the following five dimensions:

- Mobility
- Self-care e.g. washing and dressing
- Usual activities e.g. work, study, housework, family or leisure activities
- Pain / discomfort
- Anxiety / depression.

Each dimension has three levels: no problems, some problems, severe problems. The respondent is asked to indicate his / her health state by ticking (or placing a cross) in the box against the most appropriate statement in each of the five dimensions. This decision results in a one-digit number expressing the level selected for that dimension. The digits for five dimensions can be combined in a five-digit number string describing the respondent's health state, also referred to as the EQ-5DTM 'health profile'.

EQ-5D[™] health states are converted into a single summary index by applying a formula that essentially attaches values (also called 'social preference weights') to each of the levels in each dimension. The index can be calculated by deducting the appropriate weights from one, the value for full health (i.e. state 11111).

EQ-VAS consists of a simple scale, from 0 to 100, presented in a simple linear format. Respondents are asked to rate their health state by marking the scale at the relevant point, with zero being the worst and one hundred being the best state. See Annex 2 for more information on the EQ-5DTM scoring system.

Aberdeen Varicose Vein Questionnaire (AVVQ)

The Aberdeen Varicose Veins Questionnaire (Aberdeen Questionnaire) is a conditionspecific questionnaire that measures health status for patients with varicose veins. The questionnaire, designed in 1993, consists of 13 questions relating to key aspects of the problem of varicose veins.

The questionnaire has a section in which the patients can indicate diagrammatically the distribution of their varicose veins. There are questions relating to the amount of pain experienced; ankle swelling; use of support stockings; interference with social and domestic activities and the cosmetic aspects of varicose veins.

The questionnaire is scored from 0 to 100, where 0 represents a patient with no evidence of varicose veins and 100 represents the most severe problems associated with varicose veins. In the development of this questionnaire, two independent vascular surgeons weighted the individual questions in proportion to the perceived contribution to severity of the question.

See Annex 3 for a list of questions included in the questionnaire and Annex 4 for more information on the AVVQ scoring system.

Oxford Hip Scores (OHS) and Oxford Knee Scores (OKS)

The Oxford hip and knee scores are joint-specific outcome measure tools designed to assess symptoms and function in patients undergoing joint replacement surgery.

The scores comprise of twelve multiple choice questions relating to the patient's experience of pain, ease of joint movement and ease of undertaking normal domestic activities such as walking or climbing stairs.

Each of the 12 questions on the Oxford Hip Score and Oxford Knee Score are scored in the same way with the score decreasing as the reported symptoms increase, i.e. become worse. All questions are laid out similarly with response categories denoting least (or no) symptoms scoring four and those representing greatest severity scoring zero.

The individual scores are then added together to provide a single score with 0 indicating the worst possible and 48 indicating the highest possible score.

See Annex 3 for a list of questions included in the Oxford Hip Score and Oxford Knee Score questionnaires.

Additional post-operative questions

Supplementing the main questions detailed in the Scoring Methodology, patients are asked to answer a number of additional questions on the post-operative questionnaire.

Questions about problems relating to the patient's operation

- Did you experience any of the following problems after your operation?
 - Allergy or reaction to drug
 - Urinary Problems

- o Bleeding
- Wound problems
- Have you been readmitted to hospital since your operation?
- Have you had another operation on your (groin area/hip/knee/varicose veins) since your surgery?

Questions about results

- How would you describe the results of your operation?
 - o Excellent
 - o Very good
 - \circ Good
 - o Fair
 - o Poor
- Overall, how are the problems now with your (groin area/hip/knee/varicose veins) on which you had surgery, compared to before your operation?
 - o Much better
 - A little better
 - About the same
 - o A little worse
 - Much worse

Question about general health

Please note that this question is also present in the pre-operative questionnaire and therefore the comparison between the pre- and post-operative responses can be used as an additional outcome measure.

- In general, would you say your health is:
 - o Excellent
 - o Very good
 - o Good
 - o Fair
 - o Poor

Matching methodology

Cumulative submissions of data

Both HES and PROMs data are updated on a cumulative basis. Providers are able to resubmit data for any previous period within the current financial year where that data has been refreshed since the last submission. For example, data relating to an episode that took place in April submitted by a provider in June with incomplete clinical coding may be resubmitted in July once coding is complete.

Similarly, Q1 PROMs questionnaires may be administered at any time between a decision to admit being taken and before the episode, and completed Q2 questionnaires received at any point after they are received and returned by patients. This is especially the case for Q2s, which are completed and returned several months after the episode in which the operation occurred.

For this reason PROMs matching is run on a cumulative basis to ensure that any updated episode or recently returned questionnaire is considered for matching. Linkage rates will therefore increase retrospectively for PROMs data submitted in previous periods.

Matching the pre-operative questionnaires (Q1) to HES

The methodology that matches a HES episode to a Q1 questionnaire uses a four-stage process that looks at a combination of patient identifiable fields, provider codes, operation codes and dates. It uses a 'match ranking' system in which a score is attributed to each part of the linking process, where the quality of the match is denoted by the rank, with the lowest rank (i.e. 1) being the highest quality match. The scores for each possible match are compared and the highest match is chosen.

This approach has the advantages of maximising the matching rate by attempting several different matches on the same data and allowing the easy monitoring of quality and confidence of the match.

The four stages are:

- 1. Patient matching
- 2. Provider matching
- 3. Date matching
- 4. A 'tie break' to pick the best match if an episode matches to more than one Q1 by combining the scores from the three stages.

1. Patient matching

Patient matching looks at a range of patient identifiable fields, including NHS number, sex and date of birth. The lower the match rank the more stringent the rules and therefore the higher the confidence that the match is appropriate.

Partial matching on date of birth is tested in match ranks 3 and 4, and allows matching in cases where dates of birth in the episode and the questionnaire are similar but not exact, for example where, due to an input error, the month and the day values have been transposed.

Patien	Patient matching ranks			
Match rank	Description	Score		
1	Exact match of DOB, SEX, NHSNO and POSTCODE	15		
2	Exact match of DOB, SEX, NHSNO	14		
3	Partial match of DOB and exact match of SEX, NHSNO and POSTCODE	13		
4	Partial match of DOB, and exact match of SEX, NHSNO	12		
5	Exact match of POSTCODE and NHSNO	11		
6	Exact match of DOB, SEX and POSTCODE (where NHSNO does not contradict the match and DOB is not 1 January and the POSTCODE is not in the 'ignore' list)	10		
7	Exact match of DOB, SEX and POSTCODE (where NHSNO does not contradict the match and DOB is not 1 January)	9		
8	Exact match of DOB, SEX and POSTCODE (where DOB is not 1 January)	8		

2. Provider matching

The provider part of the matching algorithm compares the provider code of the episode in HES to the provider code as submitted by the hospital where the Q1 questionnaire was administered. In many cases, the Q1 questionnaire may be completed in one hospital and the operation carried out in another due to patient choice, subcontracting arrangements between providers or shared pathways.

For non-perfect matches, the algorithm uses a mapping table split into four bands. The first, the 'allowed' or 'green' list contains a list of provider codes mapped where a known subcontracting or shared pathway relationship exists between the two organisations (match rank 2). The next two bands, the 'possible' or 'amber' list are those organisations where little information is known about the relationship between the two but it is feasible that a relationship could exist. These are split between those providers separated by less than 100 miles (match rank 3) and those which are separated by more than 100 miles (match rank 4). The 'exclude' or 'red' list contains those providers where no relationship exists (match rank 5).

The final two match ranks are 6, where the relationship is unknown (i.e. there is no data in the mapping file), and 9, where a match attempt is impossible because no episode data exists – match rank 9s indicate where a match is possible for the patient only and are used for data quality monitoring purposes.

Provide	Provider matching ranks				
Match rank	Description	Score			
1	Exact match of provider	10			
2	Provider in the matrix 'allowed list' (green)	8			
3	Provider in the matrix 'possible list' (amber) <100 miles	5			
4	Provider in the matrix 'possible list' (amber) >100 miles	3			
5	Provider in the matrix 'exclude' list (red) / no provider match	1			
6	No provider match	1			
9	(Metadata - no episode to match / matches on patient only)	0			

Match ranks 1 to 3 are classified as allowable matches. Anything below 3 is not allowable and a link will not be established. Customers of PROMs data will only see data with a provider match of 3 or above.

3. Date matching

This compares the episode start date in HES with the 'Q1 completed date'. This is the date on which the patient completes and signs the pre-operative questionnaire.

In initial testing, accurate matching based on the interval between administration of the Q1 PROMs questionnaire and the operation taking place was found not to give satisfactory results because intervals varied in practice between providers, making it difficult to apply any standard rules. It was shown that many potential matches were being disregarded due to mismatches in the date, with the Q1 completed date being many weeks before or after the range specified by the provider.

The revised algorithm uses a simple descending scale, with the highest quality match (match rank 1) being those where the completed date is within a week of the episode start date, moving towards match rank 5 where the difference is between 12 and 18 weeks. Any matches where the completed date is greater than 18 weeks before the operation are deemed unacceptable, as this coincides with the 18-week target for the maximum wait between referral and treatment.

Match rank 7 indicates those where the date of completion is after the date of the operation and, similar to the provider matching process, there is a match 9 where there is no episode with which the questionnaire can match.

Date m	Date matching ranks				
Match rank	Description	Score			
1	Completed date within one week prior to the episode start date and episode end	6			
2	Completed date within three weeks prior to the episode start date	5			
3	Completed date within six weeks prior to the episode start date	4			
4	Completed date within 12 weeks prior to the episode start date	3			
5	Completed date within 18 weeks prior to the episode start date	2			
6	Completed date over 18 weeks prior to the episode start date	1			
7	Completed date after the end of the episode	1			
9	(Metadata – no episode to match / matches on patient only)	0			

Match ranks 1 to 5 are classified as allowable matches; anything below 5 is not allowable and a link will not be established. Customers of PROMs data will only see data with a provider match of 5 or above.

4. Combined matching

A higher weight has been given to the patient match compared to the provider and date matches as the patient match involves matching on multiple fields (NHS number, sex, date of birth, postcode) and is therefore less likely to create a false positive link. The higher weight ensures that a good patient match is not overridden by a date match which may be set by local practices at the provider.

Each match (or potential match) between an episode and a Q1 will have a combined match rank and score, for example a patient match of 1 (score 15), a provider match of 2 (score 8) and a date match of 3 (score 4) will give a combined match rank = 123 and a total score = 27.

In cases where a Q1 can potentially link to more than one episode, as a tie breaker, the link with the highest score is chosen thereby ensuring that the highest quality data is selected. In rare cases where multiple match attempts exist for the same episode with the same score, the match with the lowest combined match rank is chosen. For example within the set of possible matches 115, 222, 321, 412 (all which score 27), 115 will be chosen.

Finally, the clinical coding of the episode must be compatible with the type of questionnaire. A hip questionnaire cannot match to a knee episode however perfect the patient, provider and date matching between the two.

Matching the post-operative questionnaire (Q2) to HES/Q1

All Q1s have a unique number, the PROMs serial number on the front sheet which is scanned when the form is returned.

The Q2 questionnaires are sent out to each patient at least 3 or 6 months following surgery (six months for orthopaedics procedures), with the same PROMs serial number that identifies the Q1 questionnaire. When the Q2 questionnaire is returned it is a simple matter of linking the Q1 and Q2 questionnaires by PROMs serial number to create a match.

An additional step is to look at the patient's date of birth as submitted on the Q2 questionnaire and compare this with the DOB as submitted on the Q1 questionnaire. The DOB part of the matching algorithm is an additional step to give an indication of extra confidence that the match is correct.

Q1 to C	Q1 to Q2 questionnaire matching ranks				
Match rank	Description				
1	Exact match of PROMs serial number and DOB as recorded on the Q2				
2	Exact match of PROMs serial number and partial match of DOB as recorded on the Q2				
3	Exact match of PROMs serial number, no match on DOB				

All matches are deemed acceptable, and no Q1/Q2 match is rejected on grounds of a low match rank, the Q2 match rank is for data quality monitoring purposes only.

Casemix adjustment

Introduction

PROMs scores are adjusted using statistical models which account for the fact that each provider organisation deals with patients of differing complexity or casemix. Some hospitals may treat older, sicker patients and others may be specialist centres that can take patients with more complex conditions than can be treated at a general hospital.

Casemix adjustment allows for fair comparison between providers and England as a whole. In effect it estimates the score an organisation would have if it treated a population with the same complexity as the national average.

The casemix adjustment models were initially developed by the Department of Health and subsequently revised by NHS England. The models are periodically reviewed to ensure that the methodology remains sound over time and are reviewed and approved by the Indicator Assurance Service (IAS)³ before implementation. Currently, groin hernia and varicose vein procedures use second generation casemix adjustment methodology, whereas hip and knee replacements are on the 3rd generation, more recently updated to account the differences between primary procedures and revision procedures. In-depth details of the methodologies including listings of the significant variables and coefficients are hosted on the NHS England's PROMs page⁴.

Eligibility for Casemix Adjustment

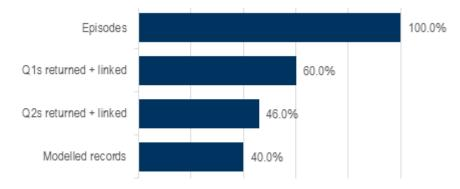
Not all submitted data can be used. For a record to be successfully casemix adjusted and to be included in the modelled output, a number of criteria must be met.

i) The episode must link to a pre-operative PROMs questionnaire (Q1)

ii) The episode/Q1 linked record must link to a post-operative questionnaire (Q2)

iii) The episode/Q1/Q2 linked record must contain a complete measure (e.g. Oxford Hip Score) pre and post operatively plus all the necessary fields (e.g. IMD) required of the casemix model.

Due to data quality issues and because participation in PROMs is voluntary, modelled records are typically around 40 per cent of all eligible episodes, although this varies by organisation and by procedure type. The following diagram illustrates this.



³ http://www.hscic.gov.uk/article/1674/Indicator-Assurance-Service

⁴ http://www.england.nhs.uk/statistics/statistical-work-areas/proms/

Calculations

Casemix adjustment calculation is a two stage process. Firstly, individual records have an 'expected' post-operative score created and secondly these expected scores are used to create an 'adjusted' score, aggregated at organisation level.

1 – Expected scores

The expected score is a value that the models predict that a patient with certain characteristics will score themselves post-operatively based on the national distribution. These characteristics are based on variables from the patient's HES episode and from the information that the patient has completed on the PROMs questionnaire.

Only items that have been shown to have a significant effect on the patient's outcomes are used and these are different for each of the PROMs procedure types and measure. For example the variables used to calculate the expected EQ-5D score for hip patients and varicose vein patients are different. Similarly the variables used for an Oxford Knee Score and a knee patient's EQ-5D are different.

Expected values are based on a starting constant value and are modified, either positively or negatively by each individual variable until the final expected value is calculated. Variables can either be continuous, such as age or pre-operative score in which case a multiplier is applied, or discrete such as a diagnosis code of arthritis (yes/no) whereby a constant is applied.

For example if it has been found that on average female patients score higher than males for a certain condition and measure, this would have the effect of increasing the expected score of female patients relative to male patients. Likewise, if on average, asthma patients score lower nationally than non-asthma sufferers, this would have the effect of lowering the expected score for a patient who has indicated on their questionnaire that they suffer from asthma. The following diagram illustrates this.



2 - Aggregation

Aggregation is the process by which a final adjusted post-operative score is created for each organisation to allow fair comparison. The calculation looks at the average difference between the expected values and the actual values at record level and adds this to the national average.

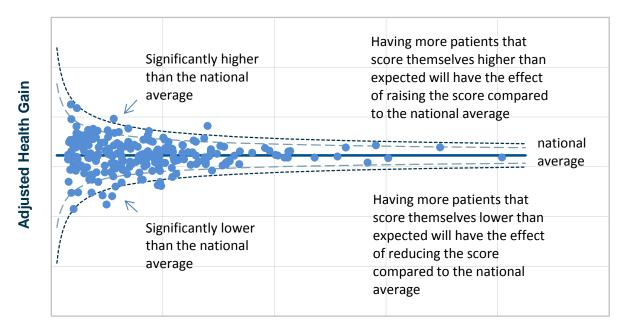
Adjusted $Q2_{(Trust X)} = Average Q2_{(England)} + Average (Actual Q2_{(Trust X)} - Expected Q2_{(Trust X)})$

The adjusted health gain (the difference between pre and post-operative scores) is simply calculated as the difference between the Adjusted Q2 and the England average Q1

Adjusted Health Gain(Trust X) = Adjusted Q2(Trust X) - Average Q1(England)

If, on average, patients for a given organisation score themselves higher than their expected scores, that organisation's adjusted score will rise above the national average and conversely, if the average score is lower than the average expected score, the organisation's average will fall below the national average.

Over and above what can captured in the case-mix model, patient outcomes will vary for a wide range of reasons, outside of the control of the provider trust. This random variation in patients means that small differences in averages, even when casemix adjusted, may not be statistically significant. We therefore calculate 'control limits' which represent boundaries, providers falling outside of which may be stated with statistical validity to be significantly better (if above the upper limit) or significantly worse (if below the lower limit) than England as a whole. These significantly better or worse providers are known as outliers.



Number of Modelled Records

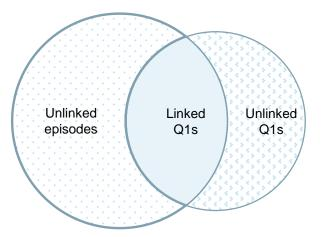
Average casemix adjusted scores are calculated, and plotted only where there are at least 30 modelled records, as the statistical models break down with fewer records and aggregate calculations on small numbers may return unrepresentative results.

Data quality considerations

Coverage

The percentage of Q1 questionnaires linked to HES is unlikely to reach 100% completeness due to the voluntary nature of PROMs for patients. There are a number of additional factors that will also affect the level of matching between HES and PROMs, both for HES episodes that do not link to PROMs and vice versa.

Figure 2: Relationship between HES and Q1 PROMs questionnaires



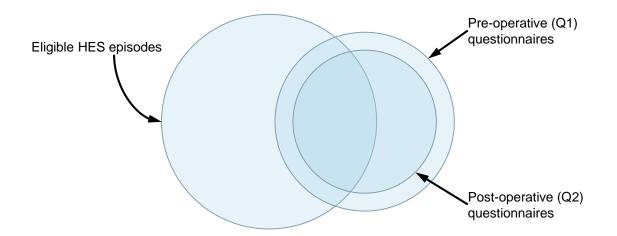
HES episodes that do not link to PROMs (unlinked episodes):

- Completion of PROMs is voluntary: patients are not obliged to take part in the PROMs programme at either Q1 or Q2 stage.
- Lag or 'lead in' time before the operation: in many cases providers are administering their Q1 questionnaire at a pre-assessment clinic up to several weeks before surgery is scheduled. This means that a high proportion of patients who had episodes early in the year would not have been invited to take part. Some patients with episodes in April would not have completed Q1 questionnaires and many patients who had completed Q1s in April would not have had their operation until several weeks or even months later. This will have the effect of underestimating actual linkage performance.
- Provider mapping issues: there are instances where the Q1 may be administered to a patient at one hospital and the operation performed at another. This may be due to provider subcontracting arrangements, patient choice or shared pathways. The matching algorithm can take many of these provider-to-provider relationships into account where they are known but there will always be relationships between providers that are not recognised.
- During the period April to September 2009, a significant number of providers were submitting PROMs data to the Patient Outcomes in Surgery (POIS) audit rather than the Department of Health PROMs programme. This has reduced the number of questionnaires received for those procedures in the first part of the year. After September those trusts involved in the POIS audit transferred to the national PROMs programme.

PROMs which do not link to HES (unlinked questionnaires):

- Poorly completed patient details on the questionnaire: patients are asked to complete their personal details on the Q1 questionnaires, which are then scanned and stored electronically. These details are sent to the Personal Demographics Service (PDS) in order to return the NHS number for matching purposes, a process called patient tracing. In some cases, the quality of the details supplied by the patient are not of sufficient quality for successful tracing. A common example of this is where the patient enters the current date when asked for their date of birth.
- Un-coded or poorly coded episodes: only episodes with codes in the list (see Annex 1) are included in the pool of operations eligible for matching. Often the clinical coding in new episodes are either poorly completed or missing altogether which will cause the episode to become ineligible for inclusion. In many cases the provider will resubmit the episode in a subsequent monthly submission with updated clinical coding which will then allow the episode to be included in the matching attempt. It is for this reason that matching rates for historic month's data will often increase slightly over time.
- Provider mapping issues.
- Patients dying before their operation.
- Patients cancelling their operation.

Figure 3: Relationship between HES, Q1 and Q2 PROMs questionnaires



After three or six months, depending on procedure, the DH contractor posts out the follow-up post-operative questionnaire to the patient's home. Once the form has been completed by the patient and returned, it is electronically scanned and linked with the pre-operative data along with HES, if applicable. All post-operative questionnaires are linked to their pre-operative questionnaire through the PROMs serial number, which is the same for both questionnaires. This is shown in Figure 3 (above) with the circle representing the numbers of Q2s being inside the circle representing the number of Q1s. The area outside of the Q2 circle represents those questionnaires that have not reached the three or six-month period where a Q2 is sent out, or, where a Q2 has been sent out but not returned.

Missing values

In instances where a patient may have either declined to answer or accidentally missed a question, a default value is inserted to indicate a null value. For the majority of the multiple choice questions, NULL values are replaced with a 9. For the EQ-5DTM VAS, 999 is used because in that case 9 is a valid response.

With two exceptions, missing responses to any of the elements within a scoring system mean that the total cannot be calculated. For example, in the EQ-5DTM Index, if one of the five questions is omitted from the patient's response, the Index cannot be calculated and will be shown as a NULL value within the data.

The first exception to this rule is for the Aberdeen Varicose Vein questionnaire, where missing responses are taken into account as the final score is calculated by dividing the actual score by the maximum possible score achievable with the questions that have been completed.

The second exception is for the Oxford orthopaedic scores, for which the PROMs programme adopts the permitted option to impute of missing values as the average of present responses provided that no more than two responses are missing. Where more than two responses are missing, the overall score is not calculated.

Ambiguous values

There are instances where a patient may have indicated more than one value within a single multiple choice question or EQ-5DTM VAS. In such cases the more severe answer will be chosen.

For example, if a patient has answered 3 (very mild) and 1 (moderate) to question one of the knee replacement specific questions: 'During the past 4 weeks, how would you describe the pain you usually had from your knee?', then 1 would be chosen in preference to 3.

Demographics

Although the PROMs programme is limited to England only, a small number of patients from Scotland and Wales are included in the data due to being treated in hospital in England. Responsible PCT and SHA are based on the GP of the patient which may be in Scotland or Wales.

Time differences

As many providers are administering the Q1 questionnaire a number of weeks before the operation and patients may choose to complete the Q2 questionnaire at any time after receipt, there will be a range of intervals between the operation date and the Q2 completion date. Many intervals will fall outside the specified three-month period for general surgery procedures and six months for orthopaedic procedures. For this reason care must be taken when analysing the data to ensure that bias due to time has been taken account of when presenting outcome results.

Feedback

If you have any questions on the content of this document or the wider PROMs publication, please email the <u>HSCIC Contact Centre</u> (<u>enquiries@hscic.gov.uk</u>), ensuring that 'PROMs' is clearly visible in the subject line.

If you have any questions about the PROMs programme in general, please contact the <u>NHS</u> <u>England PROMs mailbox</u> (<u>england.proms@nhs.net</u>).

Responsible statistician: Nicola Dawes – Principal Information Analyst, HES/SUS Development Contact via <u>enquiries@hscic.gov.uk</u> or 0300 303 5678

Annex 1: Eligible operation codes included in the PROMs programme

All NHS patients aged 12 and over are eligible to be offered questionnaires, provided they are undergoing one of the eligible procedures. The following tables of clinical codes are taken from the DH PROMs technical guidance supplied to providers.

HIP SURGERY	HIP SURGERY QUESTIONNAIRE					
_	Clinical codes (OPCS4.5)			ICD-10		
Procedure	Definitions	Combinations & sites *	Exclusions**	Diagnosis codes [#]		
Unilateral Hip R Total hip replacement (primary)	eplacement W37.1, W37.8, W37.9, W38.1, W38.8, W38.9, W39.1, W39.8, W39.9	N/A	Z94.1 ("bilateral operation") or where a pair of unilateral hip replacements take place in the same spell accompanied by both Z94.2 ("Right- sided") & Z94.3 ("Left-sided")	N/A		
Total prosthetic replacement of the head of the femur (primary)	W46.1, W46.8, W46.9, W47.1, W47.8, W47.9, W48.1, W48.8, W48.9	N/A	Z94.1 ("bilateral operation") or where a pair of unilateral hip replacements take place in the same spell accompanied by both Z94.2 ("Right- sided") & Z94.3 ("Left-sided")	N/A		
Hybrid prosthetic hip replacement (primary)	W93.1, W93.8, W93.9, W94.1, W94.8, W94.9, W95.1, W95.8, W95.9	N/A	Z94.1 ("bilateral operation") or where a pair of unilateral hip replacements take place in the same spell accompanied by both Z94.2 ("Right- sided") & Z94.3 ("Left-sided")	N/A		
Other hip replacements (primary)	W52.1, W52.8 W52.9, W53.1, W53.8,	Z76.1 ("Head of femur"), Z75.6 ("Acetabulum")	Z94.1 ("bilateral operation") or where a pair of unilateral	N/A		

	W53.9, W54.1, W54.8, W54.9	or Z84.3 ("Hip joint")	hip replacements take place in the same spell accompanied by both Z94.2 ("Right- sided") & Z94.3 ("Left-sided")	
Total hip replacement (revision)	W37.0, W37.2, W37.3, W37.4, W38.0, W38.2, W38.3, W38.4, W39.0, W39.2, W39.3, W39.4, W39.5, W39.6	N/A	Z94.1 ("bilateral operation") or where a pair of unilateral hip replacements take place in the same spell accompanied by both Z94.2 ("Right- sided") & Z94.3 ("Left-sided")	N/A
Total prosthetic replacement of the head of the femur (revision)	W46.0, W46.2, W46.3, W47.0, W47.2, W47.3, W48.0, W48.2, W48.3, W48.4, W48.5	N/A	Z94.1 ("bilateral operation") or where a pair of unilateral hip replacements take place in the same spell accompanied by both Z94.2 ("Right- sided") & Z94.3 ("Left-sided")	N/A
Hybrid prosthetic hip replacement (revision)	W93.0, W93.2, W93.3, W94.0, W94.2, W94.3, W95.0, W95.2, W95.3, W95.4	N/A	Z94.1 ("bilateral operation") or where a pair of unilateral hip replacements take place in the same spell accompanied by both Z94.2 ("Right- sided") & Z94.3 ("Left-sided")	N/A
Other hip replacements (revision)	W52.0, W52.2, W52.3, W53.0, W53.2, W53.3, W54.0, W54.2, W54.3, W54.4	Z76.1 ("Head of femur"), Z75.6 ("Acetabulum") or Z84.3 ("Hip joint")	Z94.1 ("bilateral operation") or where a pair of unilateral hip replacements take place in the same spell accompanied by both Z94.2 ("Right- sided") & Z94.3 ("Left-sided")	N/A

Resurfacing arthroplasty of joint (Primary)	W58.1	Z76.1 ("Head of femur"), Z75.6 ("Acetabulum") or Z84.3 ("Hip joint")	Z94.1 ("bilateral operation") or where a pair of unilateral hip replacements take place in the same spell accompanied by both Z94.2 ("Right- sided") & Z94.3 ("Left-sided")	N/A
Resurfacing arthroplasty of joint (Revision)	W58.2	Z76.1 ("Head of femur"), Z75.6 ("Acetabulum") or Z84.3 ("Hip joint")	Z94.1 ("bilateral operation") or where a pair of unilateral hip replacements take place in the same spell accompanied by both Z94.2 ("Right- sided") & Z94.3 ("Left-sided")	N/A

Reference Information

*: Specified "Combination" & "Site" codes must appear in combination with the relevant definition codes for the procedure to count.

**: Activity should be excluded if it would be coded with these codes.

#: These ICD-10 Diagnoses would need to be present for the activity to count.

KNEE SURGERY QUESTIONNAIRE				
		nical codes (OPCS	4.5)	ICD-10
Procedure	Definitions	Combinations & sites *	Exclusions**	Diagnosis codes [#]
Unilateral Knee	Replacement			
Total knee replacements (primary)	W40.1, W40.8, W40.9, W41.1, W41.8, W41.9, W42.1, W42.8, W42.9	N/A	Z94.1 ("bilateral operation") or where a pair of unilateral hip replacements take place in the same spell accompanied by both Z94.2 ("Right-sided") & Z94.3 ("Left- sided")	N/A
Unicondylar / Unicompartment al knee operations (primary)	W52.1, W52.8, W52.9, W53.1, W53.8, W53.9, W54.1, W54.8, W54.9	Z76.5 ("lower end of femur NEC"), Z77.1 ("condyle of tibia"), Z77.4 ("upper end of tibia NEC"), Z84.4 ("patellofemoral joint"), Z84.5 ("tibiofemoral joint") <u>or</u> Z84.6 ("knee joint")	Z94.1 ("bilateral operation") or where a pair of unilateral hip replacements take place in the same spell accompanied by both Z94.2 ("Right-sided") & Z94.3 ("Left- sided")	N/A
Hybrid prosthetic knee replacements (primary)	O18.1, O18.8, O18.9	N/A	Z94.1 ("bilateral operation") or where a pair of unilateral hip replacements take place in the same spell accompanied by both Z94.2 ("Right-sided") & Z94.3 ("Left- sided")	N/A
Total knee replacements (revision)	W40.0, W40.2, W40.3, W40.4, W41.0, W41.2, W41.3, W41.4, W42.0, W42.2, W42.3,	N/A	Z94.1 ("bilateral operation") or where a pair of unilateral hip replacements take place in the	N/A

	W42.4, W42.5, W42.6		same spell accompanied by both Z94.2 ("Right-sided") & Z94.3 ("Left- sided")	
Unicondylar / Unicompartment al knee operations (revision)	W52.0, W52.2, W52.3, W53.0, W53.2, W53.3, W54.0, W54.2, W54.3, W54.4	Z76.5 ("lower end of femur NEC"), Z77.1 ("condyle of tibia"), Z77.4 ("upper end of tibia NEC"), Z84.4 ("patellofemoral joint"), Z84.5 ("tibiofemoral joint") <u>or</u> Z84.6 ("knee joint")	Z94.1 ("bilateral operation") or where a pair of unilateral hip replacements take place in the same spell accompanied by both Z94.2 ("Right-sided") & Z94.3 ("Left- sided")	N/A
Hybrid prosthetic knee replacements (revisions)	O18.0, O18.2, O18.3, O18.4	N/A	Z94.1 ("bilateral operation") or where a pair of unilateral hip replacements take place in the same spell accompanied by both Z94.2 ("Right-sided") & Z94.3 ("Left- sided")	N/A

Reference Information

*: Specified "Combination" & "Site" codes must appear in combination with the relevant definition codes for the procedure to count.

**: Activity should be excluded if it would be coded with these codes.

#: These ICD-10 Diagnoses would need to be present for the activity to count.

VARICOSE VEIN SURGERY QUESTIONNAIRE					
	Clinical codes (OPCS4.5)			ICD-10	
Procedure	Definitions		Combinations & sites *	Exclusions**	Diagnosis codes [#]
Varicose Veins S					
Varicose vein surgery	L87.3, L87.5,	L85.1, L85.3, L86.9, L87.2, L87.4, L87.6, L87.9, L88.8,	N/A	N/A	N/A
Radiofrequency ablation of varicose vein (VNUS)	L88.2		N/A	N/A	N/A
Endovenous laser treatment (EVLT) of long saphenous vein	L88.1,	L85.8	N/A	N/A	N/A
Subfascial endoscopic perforator surgery (SEPS)	L87.7		N/A	N/A	N/A
Varicose vein surgery	L93		Z39.5 ("saphenous vein NEC"), Z39.9 ("vein NEC"), Z93.9 ("Vein of pelvis"), Z98.3 ("Superficial femoral vein"), Z98.4 ("Popliteal vein"), Z98.7 ("Tibial vein") <u>or</u> Z98.9 (vein of lower limb NEC")	N/A	183.0, 183.1, 183.2, 183.9, O22.0
Varicose vein injection sclerotherapy	L86.1,	L86.8	N/A	N/A	N/A
Foam sclerotherapy of varicose vein	L86.2		N/A	N/A	N/A

Reference Information

*: Specified "Combination" & "Site" codes must appear in combination with the relevant definition codes for the procedure to count.

**: Activity should be excluded if it would be coded with these codes.

#: These ICD-10 Diagnoses would need to be present for the activity to count.

HERNIA SURGERY QUESTIONNAIRE					
Procedure	Cli Definitions	Clinical codes (OPCS4.5) itions Combinations & Exclusions** sites *		ICD-10 Diagnosis codes [#]	
Groin Hernia Surgery					
Simple excision of inguinal hernia sac	T19	N/A	N/A	N/A	
Primary inguinal hernia (open)	T20	N/A	Any code indicating a laparoscopic approach: Y50.8, Y75.1, Y75.2, Y75.3, Y75.4, Y75.5, Y75.8, Y75.9	N/A	
Primary inguinal hernia (laparoscopic)	T20	Y50.8, Y75.1, Y75.2, Y75.3, Y75.4, Y75.5, Y75.8, Y75.9	N/A	N/A	
Primary femoral hernia (open)	T22	N/A	Any code indicating a laparoscopic approach: Y50.8, Y75.1, Y75.2, Y75.3, Y75.4, Y75.5, Y75.8, Y75.9	N/A	
Primary femoral hernia (laparoscopic)	T22	Y50.8, Y75.1, Y75.2, Y75.3, Y75.4, Y75.5, Y75.8, Y75.9	N/A	N/A	
Primary incisional groin hernia repair	T25	Z49.8 ("specified skin of trunk NEC")	N/A	N/A	
Recurrent inguinal hernia (open)	T21	N/A	Any code indicating a laparoscopic approach: Y50.8, Y75.1, Y75.2, Y75.3, Y75.4, Y75.5, Y75.8, Y75.9	N/A	
Recurrent	T21	Y50.8, Y75.1,	N/A	N/A	

inguinal hernia (laparoscopic)		Y75.2, Y75.3, Y75.4, Y75.5, Y75.8, Y75.9		
Recurrent femoral hernia (open)	T23	N/A	Any code indicating a laparoscopic approach: Y50.8, Y75.1, Y75.2, Y75.3, Y75.4, Y75.5, Y75.8, Y75.9	N/A
Recurrent femoral hernia (laparoscopic)	T23	Y50.8, Y75.1, Y75.2, Y75.3, Y75.4, Y75.5, Y75.8, Y75.9	N/A	N/A
Recurrent incisional groin hernia repair	T26	Z49.8 ("specified skin of trunk NEC")	N/A	N/A

Reference Information

*: Specified "Combination" & "Site" codes must appear in combination with the relevant definition codes for the procedure to count.

**: Activity should be excluded if it would be coded with these codes.

#: These ICD-10 Diagnoses would need to be present for the activity to count.

Annex 2: EQ-5D values (weights)

EQ-5D[™] health states defined by the EQ-5D[™] descriptive system may be converted into a single summary index by applying a formula that essentially attaches values (also called social preference weights) to each of the levels in each dimension. The index can be calculated by deducting the appropriate weights from 1, the value of full health (i.e. state 11111). Information in this format is useful, for example, in cost utility analysis.

The values (weights) are presented in the table below. Examples of the application of the weights are also presented below.

UK value (weight) set ⁵						
Dimension	Coefficient	Notes				
Constant	0.081	If there is any dysfunction, i.e. if any dimension is reported as having a score of 2 or 3.				
Mobility						
Level 2	0.069	If the mobility dimension has a score of 2				
Level 3	0.314	As above for a score of 3				
Self-care	Self-care					
Level 2	0.104	If the self -care dimension has a score of 2				
Level 3	0.214	As above for a score of 3				
Usual activi	Usual activity					
Level 2	0.036	If the usual activity dimension has a score of 2				
Level 3	0.094	As above for a score of 3				
Pain/discomfort						
Level 2	0.123	If the pain / discomfort dimension has a score of 2				
Level 3	0.386	As above for a score of 3				
Anxiety/depression						
Level 2	0.071	If the anxiety / depression dimension has a score of 2				
Level 3	0.236	As above for a score of 3				
N3	0.269	If any dimension is reported as having a score of 3				

Examples:

Health state = 11111; index score = 1.000 (no deductions).

Health state = 11121; index score = 0.796 (= 1 - 0.081 - 0.123).

Health state = 23312; index score = 0.202 (= 1 - 0.081 - 0.269 - 0.069 - 0.214 - 0.094 - 0.071).

Health state = 33333; index score = -0.594 (= 1 - 0.081 - 0.269 - 0.314 - 0.214 - 0.094 - 0.386 - 0.236.

⁵ Dolan P. Modeling valuations for EuroQol health states. Med Care 1997; Nov;35 (11). 1095-108.

Annex 3: List of condition-specific questions List of Oxford Hip Score (OHS) questions

- 1. During the past 4 weeks, how would you describe the pain you usually had from your hip?
- 2. During the past 4 weeks, have you had any sudden, severe pain 'shooting', 'stabbing' or 'spasms' from the affected hip?
- 3. During the past 4 weeks, have you been troubled by pain from your hip in bed at night?
- 4. During the past 4 weeks, have you had trouble washing and drying yourself (all over) because of your hip?
- 5. During the past 4 weeks, have you had any trouble getting in or out of your car or using public transport because of your hip?
- 6. During the past 4 weeks, have you been able to put on a pair of socks, stockings or tights?
- 7. During the past 4 weeks, could you do the household shopping on your own?
- 8. During the past 4 weeks, for how long have you been able to walk before pain from your hip becomes severe? (with or without a stick)
- 9. During the past 4 weeks, have you been limping when walking, because of your hip?
- 10. During the past 4 weeks, have you been able to climb a flight of stairs?
- 11. During the past 4 weeks, after a meal (sat at a table), how painful has it been for you to stand up from a chair because of your hip?
- 12. During the past 4 weeks, how much has pain from your hip interfered with your usual work (including housework)?

List of Oxford Knee Score (OKS) questions

- 1. During the past 4 weeks, how would you describe the pain you usually had from your knee?
- 2. During the past 4 weeks, have you been troubled by pain from your knee in bed at night?
- 3. During the past 4 weeks, have you had trouble washing and drying yourself (all over) because of your knee
- 4. During the past 4 weeks, have you had any trouble getting in or out of your car or using public transport because of your knee?
- 5. During the past 4 weeks, for how long have you been able to walk before pain from your knee becomes severe? (with or without a stick)
- 6. During the past 4 weeks, after a meal (sat at a table), how painful has it been for you to stand up from a chair because of your knee?
- 7. During the past 4 weeks, have you been limping when walking, because of your knee
- 8. During the past 4 weeks, could you kneel down and get up again afterwards?
- 9. During the past 4 weeks, how much has pain from your knee interfered with your usual work (including housework)?

- 10. During the past 4 weeks, have you felt that your knee might suddenly 'give way' or let you down?
- 11. During the past 4 weeks, could you do the household shopping on your own?
- 12. During the past 4 weeks, could you walk down one flight of stairs?

List of Aberdeen Varicose Vein Questionnaire (AVVQ) questions

- 1. (Question 1 requests the patient illustrate the number of visible varicose veins in each leg, both front and rear on to a diagram)
- 2. In the last two weeks, for how many days did your varicose veins cause you pain or ache?
- 3. During the last two weeks, on how many days did you take painkilling tablets for your varicose veins?
- 4. During the last two weeks, how much ankle swelling have you had?
- 5. In the last two weeks have you worn support tights or stockings?
- 6. In the last two weeks, have you had any itching in association with your varicose veins?
- 7. Do you have purple discolouration caused by tiny blood vessels in the skin, in association with your varicose veins?
- 8. Do you have any rash or eczema in the area of your ankle?
- 9. Do you have a skin ulcer associated with your varicose veins?
- 10. Does the appearance of your varicose veins cause you concern?
- 11. Does the appearance of your varicose veins influence your choice of clothing including tights?
- 12. During the last two weeks, have your varicose veins interfered with your work/housework or other daily activities?
- **13.**13) During the last two weeks, have your varicose veins interfered with your leisure activities (including sport, hobbies and social life)?

Annex 4: Aberdeen Varicose Vein scores

VARICOSE VEIN SURGERY QUESTIONNAIRE

Question	Response	Left leg	General	Right leg	Maximum score per question
1Diagram	Score per box (64 boxes per side)	0.172		0.172	22.016
2. Pain / Ache	 None at all Between 1 and 5 days 	0.000 0.500		0.000 0.500	3.624
	 Between 6 and 10 days For more than 10 days 	1.000 1.812		1.000 1.812	
3. Painkillers	 None at all Between 1 and 5 days Between 6 and 10 days For more than 10 days 		0.000 0.812 1.625 2.437		2.437
4. Swelling	 None at all Slight ankle swelling Moderate ankle swelling Severe ankle swelling 		0.000 1.000 1.250 1.875		1.875
	 No Yes, those I bought myself without a doctor's prescription 	0.000 1.374		0.000 1.374	10.992
5. Support	 Yes, those my doctor prescribed for me which I wear occasionally Yes, those my doctor 	2.000		2.000	
	prescribed for me which I wear every day	5.496		5.496	
	 No Yes, but only above the knee 	0.000 1.374		0.000 1.374	5.496
6. Itching	3. Yes, but only below the knee	1.437		1.437	
	4. Both above and below the knee	2.748		2.748	
7. Discolouration	1. No 2. Yes	0.000 2.000		0.000 2.000	4.000
8. Rash	 No Yes, but it does not require any treatment from a doctor or district nurse 	0.000 2.624		0.000 2.624	12.242
	3. Yes, and it requires treatment from my doctor	6.121		6.121	

VARICOSE VEIN	SURGERY QUESTIONNAIRE				
Question	Response	Left leg	General	Right leg	Maximum score per question
	or district nurse				
9. Ulcers	1. No	0.000		0.000	18.236
9. 010015	2. Yes	9.118		9.118	
	1. No		0.000		5.248
	2. Yes, their appearance causes me slight concern		1.625		
10. Concern	3. Yes, their appearance causes me moderate concern		3.249		
	4. Yes, their appearance causes me a great deal of concern		5.248		
	1. No		0.000		3.998
11 Clathing	2. Occasionally		1.625		
11. Clothing	3. Often		2.624		
	4. Always		3.998		
	1. No		0.000		5.496
12. Work	 I have been able to work but my work has suffered to some extent 		1.625		
	 I have been able to work but my work has suffered to a moderate extent 		3.373		
	 My veins have prevented me from working one day or more 		5.496		
13. Leisure	1. No		0.000		3.998
	2. Yes, my enjoyment has suffered to a slight extent		1.625		
	 Yes, my enjoyment has suffered to a moderate extent 		2.437		
	 Yes, my veins have prevented me taking part in any leisure activities 		3.998		
Maximum possik	ble score*				99.658

* The final score is calculated by summing scores for individual questions, dividing by the maximum possible and multiplying by 100. Due to rounding errors the maximum possible score does not reach 100.

Annex 5: Useful information and further reading

Department of Health

- <u>Guidance on the routine collection of Patient Reported Outcome Measures (PROMs)</u> [http://www.dh.gov.uk/en/Publicationsandstatistics/Publications/PublicationsPolicyAndGui dance/DH_092647]
- <u>Transparency in Outcomes</u> [http://www.dh.gov.uk/en/Consultations/Liveconsultations/DH_117583]

NHS Choices

 <u>PROMs for patients</u> [http://www.nhs.uk/NHSEngland/thenhs/records/proms/Pages/aboutproms.aspx]

PROMs analysis (London School of Hygiene and Tropical Medicine / Royal College of Surgeons of England)

- London School of Hygiene and Tropical Medicine [http://www.lshtm.ac.uk/]
- The Royal College of Surgeons of England [http://www.rcseng.ac.uk/]
- <u>Contract Awarded to Develop Patient Reported Outcome Measures</u> (press release) [http://www.rcseng.ac.uk/news/joint-rcs-dh-lshtm-release/]

EQ-5D[™] (EuroQol Group)

- What is EQ-5DTM? [http://www.euroqol.org/about-eq-5d.html]
- How to use EQ-5D[™], including a downloadable user guide [http://www.euroqol.org/about-eq-5d/how-to-use-eq-5d.html]
- <u>EQ-5DTM nomenclature</u> [http://www.euroqol.org/about-eq-5d/eq-5d-nomenclature.html]

Oxford Hip Score and Oxford Knee Score

• <u>The Oxford Orthopaedic scores</u>, including guides to scoring [http://phi.uhce.ox.ac.uk/ox_scores.php]

Aberdeen Varicose Vein Questionnaire

• <u>Towards Measurement of outcome for patients with varicose veins</u> [http://www.ncbi.nlm.nih.gov/pmc/articles/PMC1055054/]

Glossary/List of acronyms used in this document

_	_
AVVQ	Aberdeen Varicose Vein Questionnaire
CCG	Clinical Commissioning Group
DH	The Department of Health
EQ-5D [™]	Generic health status measure
EQ-VAS	Visual Analogue Scale component of the EQ-5D TM
HDIS	HES Data Interrogation System
HES	Hospital Episode Statistics
HSCIC	Health and Social Care Information Centre
OHS	Oxford Hip Score
OKS	Oxford Knee Score
PDS	Personal Demographics Service (part of CfH)
POIS	Patient Outcomes in Surgery Audit
PROMs	Patient Reported Outcome Measures
Q1	The pre-operative or first questionnaire
Q2	The post-operative or second questionnaire.